Totals

2010-2011 GMT Reports for District (or Undistricted) District N 1 PRINCE EDWARD

-10

-15

-20 -25

-30

-35

Jul/Aug/Sep

Current Year

GMT: TERRY GRAHAM Location: PRINCE EDWARD ISLAND GMT CA: 2

		<u>Club</u> 201		<u>Clubs</u> 2009-2010				
Month	New Club Goal	Actual New <u>Clubs</u>	Actual Dropped <u>Clubs</u>	Gain/ Loss of <u>Clubs</u>	Gain/ Loss of <u>Clubs</u>			
Jul/Aug/Sep	0	0	-3	-3	0			
Oct/Nov/Dec	0	0	-1	-1	0			
Jan/Feb/Mar	1	0	0	0	0			

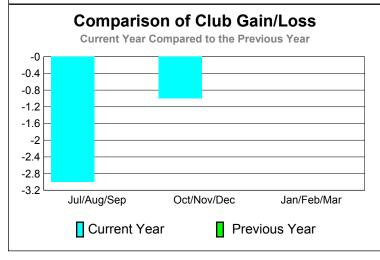
-4

-4

0

CLURS

	Club Results 2010-2011 Goal, New, Dropped, Gain/Loss								
1 1									
0.5					_				
0									
-0.5				_					
-1									
-1.5									
-2									
-2.5									
-3 ^L	Jul/Aug/	Sep	Od	ct/Nov/Dec	Jan/Feb/Mar				
	Goal	Actual		Dropped	Gain Loss				



YTD Status Quo Clubs 2010-2011

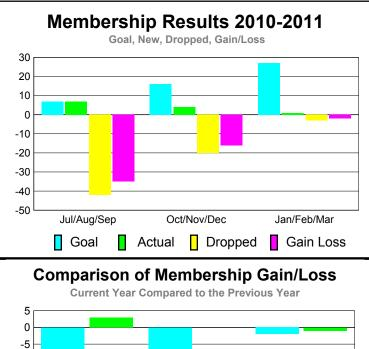
Status Quo Clubs Compared to Status Quo Members

6
4
2
0
-2
-4
-6

Jul/Aug/Sep Oct/Nov/Dec Jan/Feb/Mar

Status Quo Clubs Total Status Quo Members

MITOL EDITARD IOLARD SIII GA: 2						
MEMBERSHIP						
	<u>N</u>	<u> Member</u>	Membership			
		201		2009-2010		
	Net	Actual	Actual	Gain/	Gain/	
	Memb	New	Dropped	Loss of	Loss of	
Month	Goal	Memb	<u>Memb</u>	Memb	Memb	
Jul/Aug/Sep	7	7	-42	-35	3	
Oct/Nov/Dec	16	4	-20	-16	0	
Jan/Feb/Mar	27	1	-3	-2	-1	
Totals	50	12	-65	-53	2	

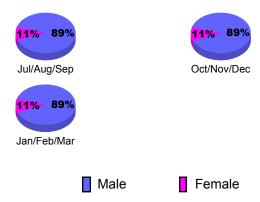


Gender Comparison 2010-2011

Oct/Nov/Dec

Jan/Feb/Mar

Previous Year



Oct/Nov/Dec

Jan/Feb/Mar

Goal

Actual

Totals

1

0

0

2010-2011 GMT Reports for District (or Undistricted) District N 1 MAINE

0

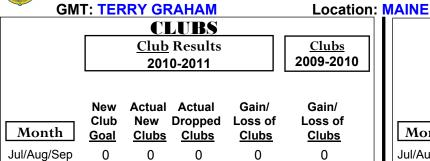
-2

-4

-6

Jul/Aug/Sep

Current Year



0

0

0

0

0

0

0

0

0

Club Results 2010-2011 Goal, New, Dropped, Gain/Loss						
0.8						
0.6						
0.4						
0.2						
ا ٥	Jul/Aug/Sep	Oct/Nov/Dec	Jan/Feb/Mar			

Dropped

Gain Loss

Comparison of Club Gain/Loss Current Year Compared to the Previous Year 6 4 2 0 -2 -4 -6 Jul/Aug/Sep Oct/Nov/Dec Jan/Feb/Mar Current Year Previous Year

YTD Status Quo Clubs 2010-2011

Status Quo Clubs Compared to Status Quo Members

6
4
2
0
-2
-4
-6

Jul/Aug/Sep Oct/Nov/Dec Jan/Feb/Mar

Status Quo Clubs Total Status Quo Members

	• · · · · · · · · · · · · · ·					
	<u>MEMBERSHIP</u>					
	<u>N</u>	Aember	lts	Membership		
	2010-2011				2009-2010	
	Net	Actual	Actual	Gain/	Gain/	
·	Memb	New	Dropped	Loss of	Loss of	
Month	<u>Goal</u>	<u>Memb</u>	<u>Memb</u>	<u>Memb</u>	<u>Memb</u>	
Jul/Aug/Sep	16	0	-1	-1	-6	
Oct/Nov/Dec	27	10	-11	-1	1	
Jan/Feb/Mar	7	4	0	4	5	
Totals	50	14	-12	2	0	

GMT CA: 2

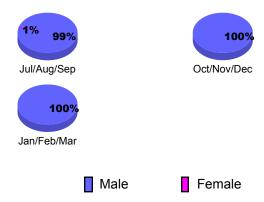


Gender Comparison 2010-2011

Oct/Nov/Dec

Jan/Feb/Mar

Previous Year



Totals

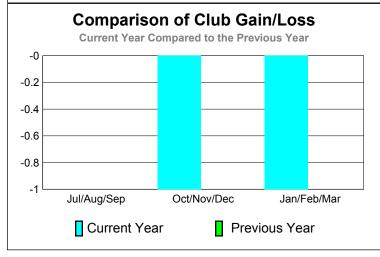
2010-2011 GMT Reports for District (or Undistricted) District N 1 NEW BRUNSWICK

GMT: TERRY GRAHAM Location: NEW BRUNSWICK GMT CA: 2

CLUBS MEMBERSHIP

		<u>Club</u> 201		<u>Clubs</u> 2009-2010	
	New Club	Actual New	Actual Dropped	Gain/ Loss of	Gain/ Loss of
Month	Goal	Clubs	<u>Clubs</u>	Clubs	<u>Clubs</u>
Jul/Aug/Sep	0	0	0	0	0
Oct/Nov/Dec	0	0	-1	-1	0
Jan/Feb/Mar	0	0	-1	-1	0

Club Results 2010-2011 Goal, New, Dropped, Gain/Loss -0 -0.2 -0.4 -0.6 -0.8 -1 Jul/Aug/Sep Oct/Nov/Dec Jan/Feb/Mar Goal Actual Dropped Gain Loss



YTD Status Quo Clubs 2010-2011

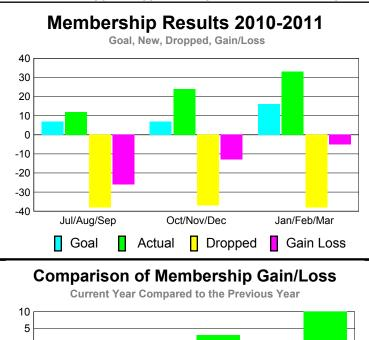
Status Quo Clubs Compared to Status Quo Members

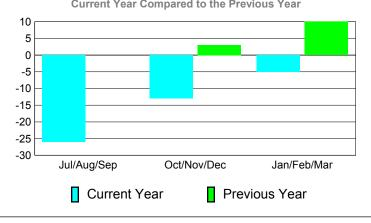
6
4
2
0
-2
-4
-6

Jul/Aug/Sep Oct/Nov/Dec Jan/Feb/Mar

Status Quo Clubs Total Status Quo Members

MEMBERSHIP						
	<u>N</u>	Aember	<u>Membership</u>			
		201	2009-2010			
	Net	Actual	Actual	Gain/	Gain/	
M 41-	Memb	New	Dropped	Loss of	Loss of	
Month	<u>Goal</u>	<u>Memb</u>	<u>Memb</u>	<u>Memb</u>	<u>Memb</u>	
Jul/Aug/Sep	7	12	-38	-26	0	
Oct/Nov/Dec	7	24	-37	-13	3	
Jan/Feb/Mar	16	33	-38	-5	10	
Totals	30	69	-113	-44	13	





Gender Comparison 2010-2011

